



OVERVIEW

 Established in 1982, B J Waller Ltd has earned a reputation for offering a high level of expertise and a consistently reliable and competitive service throughout the UK. Trusted by Architects nationwide, the company has worked on a broad variety of projects including housing developments, schools, stately homes, hospitals and even the Houses of Parliament.



- Our Staff are fully qualified members of the Guild of Architectural Ironmongers and offer a comprehensive consultation and specification service, as well as an on site advisory service and excellent after-sales support.
- We stock an extensive selection of high quality merchandise ranging from basic items to bespoke designs and specialist products.





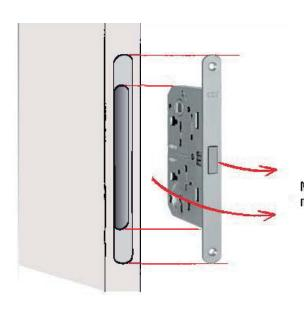
B J Waller are pleased to be distributors for both the Euro Profile Sashlock and Latch / Bathroom version of the Polaris locks, both of which can double up as a latch also.

The Polaris lock is a new addition to our existing A G B range.

The Polaris locks are particularly suited for internal doors thanks to its lean look and modern design. With its magnetic latch bolt and keep the operation is amazingly smooth and quiet.

With the sleek 18mm wide face plate, minimalistic magnetic keep and its magnetic latch bolt, that sits flush to the door when open, it looks good too!





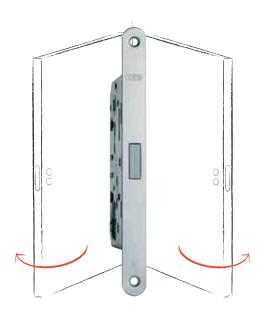
Clean-Line Design

There are no protrusions on the lock front as the spring latch retracts into the casing and therefore sits perfectly flush with the face plate / door panel.

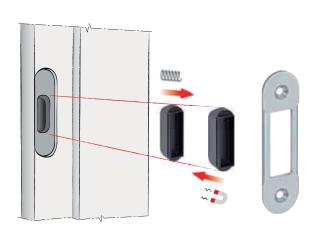


Symmetric Spring Latch

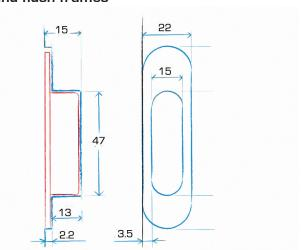
The magnetic, symmetric spring latch is nonhanded (no need for reversing of the spring latch bolt).



Interchangeablility of Easy-Matic strikers on rebated and flush frames



Example of profile on rebated frame



Milling on rebated frame



EURO PROFILE SASHLOCK



	BJ Waller Part No.	Description	Backset Size
	4.60113	Satin Chrome Polaris Mortice Latch, Euro Profile Sash Lock, 85mm Centres	60mm

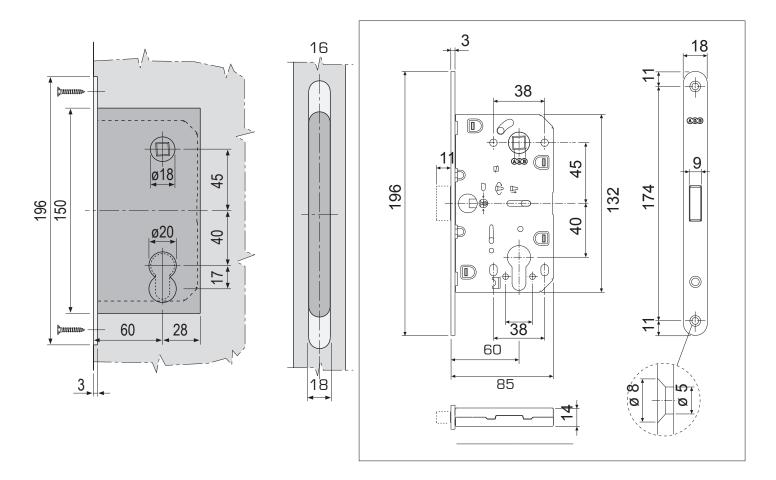
Description

A magnetic, flush-mounted Euro Profile lock case, with no protrusions on the lock front as the spring latch retracts into the casing and therefore sits perfectly flush with the face plate / door panel.

The Euro profile cylinder locks the latch also functioning as a bolt but leaving the handle free to operate.

Drilling Diagram

Product Dimensions





LATCH/BATHROOM LOCK



BJ Waller Part No.	Description	Backset Size
7.30113	Satin Chrome Polaris Mortice Latch, Bathroom Lock with 8mm Follower	60mm

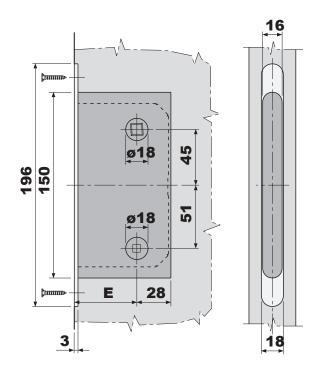
Description

A magnetic flush-mounted latch / bathroom lock, with no protrusions on the lock front as the spring latch retracts into the casing and therefore sits perfectly flush with the face plate / door panel.

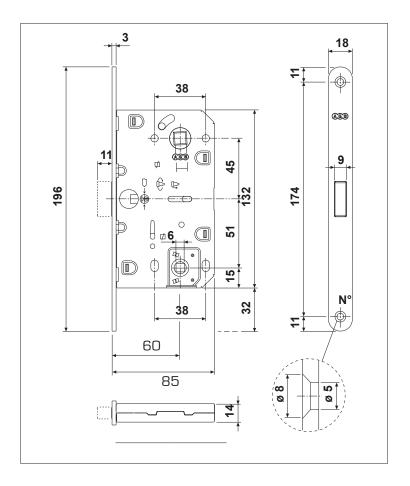
The bathroom turn & release locks the latch also functioning as a bolt but leaving the handle free to operate.

*If used as a latch only please ensure that no hole is drilled for the bottom follower

Drilling Diagram



Product Dimensions



BJ Waller Ltd, 20 Wilburton Road Stretham, Ely Cambridgeshire CB6 3LN

Tel: 01353 647111 Fax: 01353 648899

Email: sales@bjwaller.co.uk Web: www.bjwaller.co.uk